

# **Iraq Telecommunications Market Indicators and Projections July 2017**

	2012	2013	2014	2015 2016	2017	2018	2019	2020	2021	COMPOUR	ND ANNUAL GR	OWTH RATE
DEMOGRAPHICS		2015	2024	2015	2017	2010	2017	2020	2021			CAGR 12-21
					·							
Population (000s) Population growth (000s)										ı 🗀		
Population growth (000s)										ı		
Population growth %										ı		
*Estimated												
ECONOMY												
ECONOMY												
GDP (US\$ millions)												
GDP per capita (US\$)												
ob. per capita (004)		-										
IT AND INTERNET INFRASTRUCTURE												
Fixed Internet accounts (000s)*										ı 🗀		
Fixed Internet accounts added (000s)										ı		
Fixed Internet accounts penetration %										1		
F		1	1		1	1			1	r —		
Internet users (000s)*										, L		J
Internet users added (000s)										t		
Internet users penetration %  Internet users includes those who use the Internet through both fixed and	mobile Internet		l						-	*		
*Estimated	moone internet											
Liamacca												
TELECOMS INFRASTRUCTURE												
Mainlines (000s)*										1		
Mainlines added (000s) Growth %										1		
Growth %										ı		
Mainlines penetration %										1		
		1				1			1	r		
Number of cellular operators												
Cellular subscriptions (000s)										,		
Cellular subscriptions added (000s) Growth %										ſ		
Cellular penetration %										r		
Centilal penetration 76												
Prepaid cellular subscriptions (000s)*										í		
Prepaid cellular subscriptions added (000s)										i -		
Prepaid cellular subscriptions growth %										l .		
Prepaid cellular subscriptions as a % of total cellular										l .		
subscriptions										l .		
		1		-		1			1			
Postpaid cellular subscriptions (000s)*										1		
Postpaid cellular subscriptions added (000s)												
Postpaid cellular subscriptions growth %										1		
Postpaid cellular subscriptions as a % of total cellular										İ		
subscriptions										l .		
•		II.	l		I	1	1	1	1			
Mobile broadband accounts (000s)*										í		
Mobile broadband accounts added (000s)										i		1
Mobile broadband growth %										í		
Mobile broadband accounts as a % of total cellular										l .		
subscriptions										1		
		1	,						,		1	, ,
Dedicated data SIMs (000s)*										, L		
Dedicated data SIMs added (000s)										t		
Dedicated data SIMs growth %										r		
Dedicated data SIMs as a % of total cellular subscriptions										l .		
Dedicated data SIMs are mobile broadband connections that are exclusively	y used for Internet accer	er, such as HCB donale co	nnoctions			1	1	1	1			
Dedicated data 51115 are mobile broadband connections that are exclusively	y used for interfiel acces	ss, such as USB duligle Co	milections									
Handset SIMs (000s)*										í 🗆		1
Handset SIMs added (000s)										i	-	-
Handset SIMs growth %										l .		
Handset SIMs as a % of total cellular subscriptions										İ		

Handset SIMs are accounts available for cellular handsets that either allow for voice only or voice and data \*Estimated

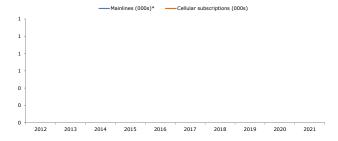
© 2017 Arab Advisors Group Reproduction Prohibited

TELECOM REVENUES												
CELLULAR												
Cellular revenues (US\$ 000)*												
Monthly ARPU (US\$)												
Postpaid cellular revenues (US\$ 000s)*												
Monthly ARPU (US\$)												
% of total cellular revenues												
Prepaid cellular revenues (US\$ 000s)*												
Monthly ARPU (US\$)												
% of total cellular revenues												•
Mobile data Revenues (US\$ 000s)*												
% of total cellular revenues												
Mobile voice revenues (US\$ 000s)*												
% of total cellular revenues												
*Estimated												

### Population

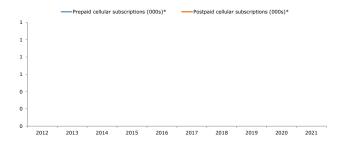


# Cellular and fixed voice lines



© 2017 Arab Advisors Group Reproduction Prohibited

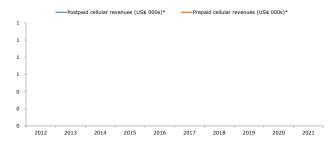
# Postpaid/prepaid celllular subscriptions



### Mobile broadband lines

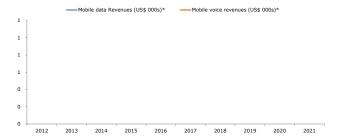
# Mobile broadband accounts (000s)\* 1 1 1 0 0 2015 2016 2017 2018 2019 2020 2021

### Postpaid/prepaid revenues



© 2017 Arab Advisors Group

### Data/Voice mobile revenues



This report has been delivered to Client as part of the subscription to the Arab Advisors Group Strategic Research Service to be used exclusively by its employees.

Copyright notice: Copyright 201/ by Arab Advisors Group. All Inghts reserved. Arab Advisors Group owns all copyrights of this report. Any and all material contained in this report are not to be reproduced or distributed in whole or in part without the prior expressed and written permission of Arab Advisors Group. Any unauthorized use, disclosure, copyring, selling, distribution or in any way transfer of any direct or indirect information from this report and commentary will be prosecuted. Removing, erasing or hiding from view any copyright, trademark, confidentiality notice, mark or legend appearing on Arab Advisors Group products or any form of output is strictly prohibited, and will be under legal responsibility. The information contained in this report has been obtained from sources we believe to be reliable, but neither its completeness nor accuracy can be guaranteed. Opinions expressed are based on our interpretation of the available information. and are subject to chance.