

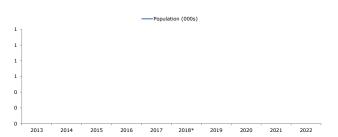
Jordan Telecommunications Market Indicators and Projections February 2019

	2013	2014	2015	2016	2017	2018*	2019	2020	2021	2022	COMPOUND ANNUAL GROWTH RATE
DEMOGRAPHICS	2013	2014	2015	2010	2017	2018+	2019	2020	2021	2022	CAGR 13-17 CAGR 18-22 CAGR 13-22
Population (000s)											
Population growth (000s)											
Population growth % Number of households (000s)*											
Households growth (000s)											
Household size											
*Estimated											
ECONOMY											
GDP (US\$ millions)			[Т					
GDP per capita (US\$)						1					
IT AND INTERNET INFRASTRUCTURE											
	r		r	1		r	r	1			
Fixed Internet accounts (000s)* Fixed Internet accounts added (000s)											
Fixed Internet accounts penetration %											
Internet users (000s)*											·
Internet users (000s)* Internet users penetration %					1						
Internet users includes those who use the Internet through both fixed and	mobile Internet										
Total country Int'l Internet bandwidth Mbps*	1		1			1	1			1	
Bandwidth added Mbps				1							
Bandwidth growth %											
*Estimated											
TELECOMS INFRASTRUCTURE											
Number of fixed voice energiese		1		1				1	1		
Number of fixed voice operators Mainlines (000s)				1	1						
Mainlines added (000s)											· · · · · ·
Growth %											
Mainlines penetration %											
Residential mainlines %											
Household penetration %											
Residential mainlines (000s)	1	I	1	1	1	1	1	I	I	I	· · · · · · · · · · · · · · · · · · ·
Business mainlines %											
Business mainlines (000s)	1	1	1	1	1	1	1	1	1		
Fixed broadband subscriptions (000s)								1			
Fixed broadband subscriptions added (000s)											· · · · · · · · · · · · · · · · · · ·
Growth % Fixed broadband subscriptions as a % of total fixed Internet											
accounts											
					1						·
DSL (000s) DSL added (000's)					1						
Growth %											
DSL as % of total broadband											
DSL lines as % of total mainlines	1	1	1	1	1	1	1	1	1	1	
Fixed wireless broadband lines (000s)											
Fixed wireless broadband lines added (000's)											
Growth % Wireless broadband as a % of fixed broadband					1						
	1	1	1	1	1	1	1	u 1	1	i I	
FTTX/ Leased lines (000s)											
FTTX/ Leased lines added (000's) Growth %								+			
FTTX/Leased lines as % of total broadband		İ		1	1				İ		
Number of collision and the											
Number of cellular operators Cellular subscriptions (000s)					1						
Cellular subscriptions added (000s)											· · · · ·
Growth %											
Cellular penetration %	1	1	1	1	1	1	1	1	1	I	
Prepaid cellular subscriptions (000s)											
Prepaid cellular subscriptions added (000s)											
Prepaid cellular subscriptions growth % Prepaid cellular subscriptions as a % of total cellular				+	+						
subscriptions											
Postanid collular subscriptions (000s)		1		1				1	1		
Postpaid cellular subscriptions (000s) Postpaid cellular subscriptions added (000s)					1						
Postpaid cellular subscriptions growth %											
Postpaid cellular subscriptions as a % of total cellular											
subscriptions	l	I	1	1	1	I	I	l	I	I	

Mobile broadband accounts (000s)*	1								
Mobile broadband accounts added (000s)									
Mobile broadband growth %									t
Mobile broadband accounts as a % of total cellular									t
subscriptions									
								· ·	
Dedicated data SIMs (000s)									
Dedicated data SIMs added (000s)									· · · · · · · · · · · · · · · · · · ·
Dedicated data SIMs growth %									
Dedicated data SIMs as a % of total cellular subscriptions									
Dedicated data SIMs are mobile broadband connections that are exclusively used for Internet acc	ess, such as USB dongle c	onnections	1				1		1
Handset SIMs (000s)									
Handset SIMs added (000s)									
Handset SIMs arouth %									†
Handset SIMs as a % of total cellular subscriptions									+
Handset SIMs are accounts available for cellular handsets that either allow for voice only or voice	and data	1	1		L	1	1	1	1
*Estimated	dilu udid.								
"Esumated									
TELECOM REVENUES									
TELECOM REVENUES									
FIXED VOICE									
Fixed voice revenues (US\$ 000)*									
Monthly ARPU (US\$)									
Hondiny ARPO (03\$)			1				1		
CELLULAR									
Cellular revenues (US\$ 000)									
Monthly ARPU (US\$)									
Holidity ARFC (03\$)			1			1	1		+ ++
Destroid collular revenues (US¢ 000s)*									
Postpaid cellular revenues (US\$ 000s)* Monthly ARPU (US\$)									
% of total cellular revenues	-								4
70 of total cellular revenues	1	1	1	1		1	1	1	1
Prepaid cellular revenues (US\$ 000s)*	1	1							1 []
Monthly ARPU (US\$)	+	+	1			1	1		
% of total cellular revenues									
70 OF LOLAT CERTILIAT TEVERIUES	1	1	1	1		1	1	1	1
Mobile data Revenues (US\$ 000s)*	1	1	1	1		1	1		T T
Mobile data kevenues (US\$ UUUS)*		1							
% of total cellular revenues	1	1	1	1		1	1	1	1
	1	1	1	1		1	1		T []
Mobile voice revenues (US\$ 000s)*		+				-			4 LL
% of total cellular revenues	1	1	1	I		1	1		1
FIXED INTERNET		1	1	1	1	1	1		· · · · · · · · · · · · · · · · · · ·
Fixed Internet revenues (US\$ 000)*									
Monthly ARPU (US\$)		1	1			1	1		

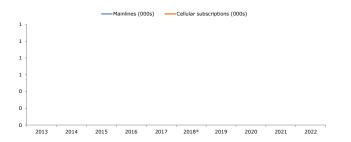
Monthlv ARPU (US\$) *Estimated

Population




Total country bandwidth

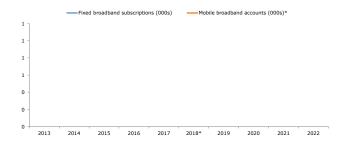
Cellular and fixed voice lines



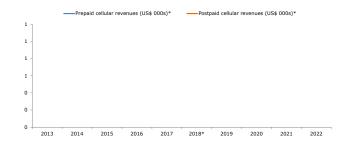
Postpaid/prepaid celllular subscriptions



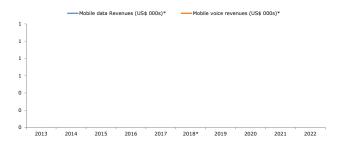
Mobile broadband and fixed broadband lines



Postpaid/prepaid revenues



Data/Voice mobile revenues



This report has been delivered to Orange as part of the subscription to the Arab Advisors Group Strategic Research Service to be used exclusively by its employees.

Copyright notice: Copyright 2019 by Arab Advisors Group. All rights reserved. Arab Advisors Group owns all copyrights and proprietary rights of this report. Any and all material contained in this report are not to be reproduced or distributed in whole or in part without the prior expressed and written permission of Arab Advisors Group. Any unauthorized use, disclosure, copyright, trademark, confidentiality notice, mark or legend appearing on Arab Advisors Group. Any unauthorized use, disclosure, copyright, trademark, confidentiality notice, mark or legend appearing on Arab Advisors Group products or any forworks or any form of output is strictly prohibited, and will be under legal responsibility. The information contained in this report has been obtained from sources we believe to be reliable, but neither its completeness nor accuracy can be guaranteed. Opinions expressed are based on our interpretation of the available information, and are subject to change.